single/dual solenoid (mono/bistable function) - pilot operated aluminium body - "NAMUR" style - 1/4" tapped - stainless steel screws

3/2 NC-5/2 Series **551**

Features and Benefits

- Spool valve protected against food and beverage environment thanks to stainless steel screws
- The solenoid operated spool valves have threaded port connections and NAMUR interface
- The same spool valve can be adapted for 3/2 NC or 5/2 functions for controlling doubleacting and single-acting actuators
- All the exhaust ports of the spool valve are connectable, providing better environmental
 protection. Particularly recommended for sensitive areas, such as clean rooms, and
 applications in the pharmaceutical and food processing sectors
- The valves offer environmental protection against the ingress of liquids, dusts or other foreign matter (environmentally-protected construction)
- The solenoid valves satisfy all relevant EU directives



Differential pressure 2 - 10 bar [1 bar = 100 kPa]

Flow (Qv at 6 bar) 700 l/min (ANR)

, - ,	, , ,			
Fluids (∗)	Temperature range (TS)	Seal materials (∗)		
air, inert gas, filtered	- 25°C to + 60°C	NBR (nitrile) + PUR (polyurethane)		

Materials in contact with fluid

(*) Ensure that the compatibility of the fluids in contact with the materials is verified

Body, end cover Aluminium, black anodized

End cover (spring return) PB

Spool valve internal parts stainless steel, POM, aluminium

Seals NBR + PUR
Core and core tube Stainless steel
Shading coil Copper

Screws Stainless steel 316L



Coil insulation class F

Connector Spade plug connector with cable outlet 2 m long **Connector specification** EN 175301-803, 11 mm, industry standard form B (type 01)

Electrical safety IEC 335

Electrical enclosure protection Moulded-in cable IP67 (EN 60529)

Standard voltages DC (=): 24V - 48V

(Other voltages and 60 Hz on request) AC (~): 24V - 48V - 115V - 230V / 50 Hz

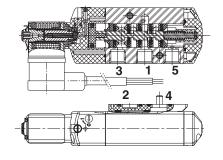
	power ratings				Operator	Renlacei	ment coil	
Prefix	Inrush	Holding		Hot/Cold	ambient temperature	Replacement con		Type (1)
option	~	-	-	=	range (TS)	~	=	Type
	(VA)	(VA)	(W)	(W)	(C°)	230 V/50 Hz	24 V DC	
SC	6	3.5	2.5	2.5/3	-25 to +60	400127-097	400904-542	01

⁽¹⁾ Refer to the dimensional drawings on the following page.

Specifications

Pipe size	Orifice size	Flow coefficient Kv		perating pressure differential (bar) Max. (PS) Air (*)		Power coil (W)		Catalog number (with maintained manual operator)	
G	(mm)	(m³/h) (l/min)		~	=	~	=	~/=	
3/2 NC - 5/2 - Solenoid air pilot operated - spring return (monostable)									
1/4"	6	0,6 10	2	10	10	2.5	3	SCG551A082MS	
3/2 NC - 5/2 - Solenoid air pilot operated and return (bistable)									
1/4"	6	0,6 10	2	10	10	2.5	3	SCG551A084MS	





Options

- Valves equipped with exhaust reducers G 1/8 (3/2 NC-5/2, series 551), suffix M
- Set of two G 1/8 exhaust reducers (series 551), catalogue number 88100344
- Other pipe connections are available on request
- Spade connector size 22, IP67 with integrated visual LED and varistor protection and PVC 0,75 mm² cable length of 2 m: 88100937
- Plug with visual indication and peak voltage suppression or with cable length of 2 m

Installation

- The valves can be mounted in any position without affecting operation
- 3/2 NC-5/2 spool valve supplied with two interface plates with NAMUR mating surfaces. Depending on function (3/2 NC or 5/2), position one of the two plates on the spool valve body before installing on actuator
- Dowel pin (if necessary), bolts and gaskets are standard supplied
- It is necessary to connect pipes or fittings to the exhaust ports to protect the internal parts of the spool valve and its pneumatic operator if used outside or in harsh environments (dusts, liquids etc.)
- Threaded pipe connection is standard: G = G (ISO 228/1)
- Installation/maintenance instructions are included with each valve

Accessories

Series	Pipe size	Exhaust protector		
	Size	(stainless steel)		
551	G 1/8	34600418		
551	M5	34600484		

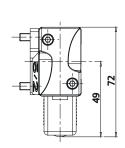
Ordering examples valves:

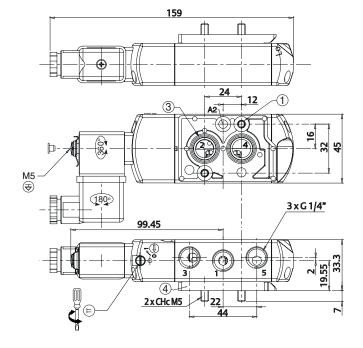
<u> </u>
SC G 551 A 082 MS 230V / 50 Hz
prefixvoltage
basic number — suffix

Dimensions (mm), Weight (kg) □



TYPE 01 Prefix "SC" Solenoid Epoxy moulded IEC 335 / DIN 43650 IP67





Tv	/pe	Prefix	Weight (1)				
٠,	PC	option	Monostable	Bistable			
()1	SC	0.47	0.59			

⁽¹⁾ Incl. coil(s) and connector(s).

- (1) 2 mounting holes
- 2 One 5 mm dia. hole for dowel pin: - in position A2: 5/2 function plate
- 3 2 O-ring seals (supplied)
- 4 Interface plate